

ACTO Membership Office email: members@acto-org.uk

Applying Guide to Completing your ACTO Online Profile

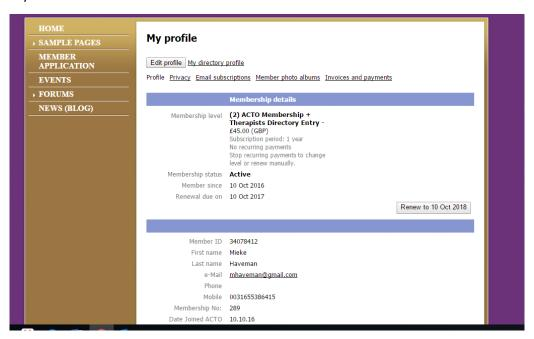
We have made this guide to show you how to change your directory entry yourself when you want to make any changes.

You will have received your user name and password via email. To log in you have to go to this link.

https://acto.wildapricot.org/admin. To access the site enter your email address and your password.




This will take you to the next screen:

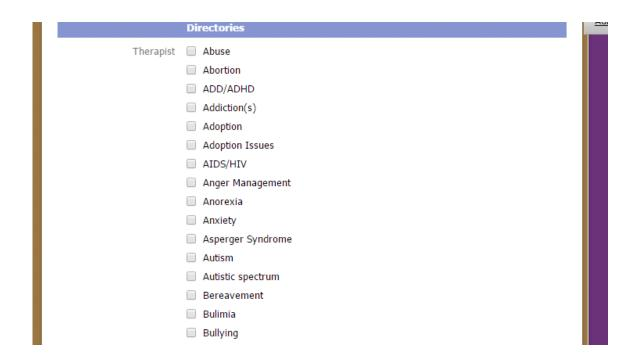


Here you can see your profile. This is the information that goes into the directory. You can change information here yourself. At the top left under **My Profile** you see the 'edit profile' button. To change something click on this button.

Association for Counselling and Therapy Online



You can fill in all the individual fields here and / or change what is already there.



In the tick box section please tick all categories that you work with and leave the rest unchecked.





When you have finished do not forget to save all your work at the bottom of the page! Please go and check how it looks on the ACTO website https://acto-org.uk/seeking-a-therapist/ or <a href="https://acto-org.

If you need any help, please contact ACTO via members@ACTO-org.uk and we will help you out.

